

The Marketing Puzzle

Kim Anderson Extension Economist

Producers are bewildered by the number of wheat marketing alternatives. Aggressive marketing economists who discuss each alternative and how complicated they are, add to the confusion. Producers need to view the marketing alternatives as pieces of a puzzle that fit together to form the true market picture (Figure 1).

Puzzle Pieces

The puzzle pieces are Price, Futures Price, Forward Contract, Futures Contract, Basis, Put Option Contract, and Call Option Contract (Figure 1). All marketing alternatives are a combination of these seven puzzle pieces. Anyone who understands how each piece fits into the puzzle and impacts price will understand each marketing alternative.

Corner Stone Piece

The corner stone puzzle piece is the cash price (Figure 2). The objective of marketing is to control or influence price. Thus, cash price is the first piece of the puzzle to understand.

Price, in its simplest form, is the dollar amount received for the commodity sold. Thus, if wheat is sold for \$4 per bushel, the price is \$4. The problem is \$4 may not be the amount of money available to use. The important price is the net price. Net price is a combination of the cash price, costs associated with owning the commodity, and profits or losses from other marketing tools.

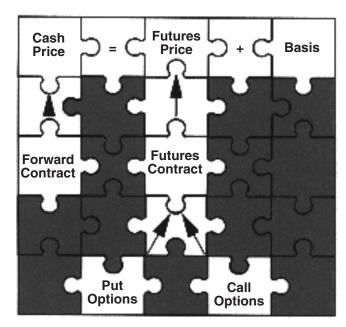


Figure 1. The Marketing Puzzle.

Oklahoma Cooperative Extension Fact Sheets are also available on our website at: http://osufacts.okstate.edu

If a commodity is sold out of storage, storage costs (carrying costs) must be subtracted from the "price" received. The two types of carrying costs are interest and physical costs. So if the price of wheat is \$4 and the appropriate annual percentage rate is 12 percent, interest cost to carry wheat is 0.132 cents per bushel per day (\$4 x 0.12 - 365), or 4 cents per bushel per month (\$4 x 0.12 - 12 months).

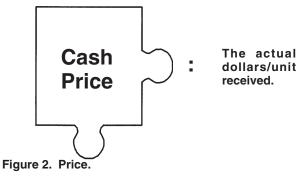
Storage costs are either on-farm or commercial. On-farm costs vary by the size of facilities, the condition of the commodity in the bin, and the level of storage management (OSU Facts 157, 210, and 517). Commercial storage is normally a daily fee charged by commercial elevators. A common fee is 0.085 cents per day or 2.55 cents per bushel per month.

Let's say the price of wheat is \$4, the appropriate interest rate is 12 percent, and the wheat is stored in a commercial elevator with a storage fee of 0.085 cents per day. The carrying costs to store wheat for the 183 days from June 15 to December 15 would be 40 cents per bushel. Interest cost is 0.132 cents per day or 24 cents total (183 x \$0.00132). Storage cost is 15.6 cents (183 x \$0.00085). If wheat is stored until December 15 and sold for \$4 per bushel, the net price received would be \$3.60 per bushel (\$4 - \$0.40 carry).

Cash Price Equals Futures Price Plus Basis

The equation, **cash price = futures price + basis**, is the key to the marketing puzzle (Figure 3). Cash price does not change unless either the futures price or basis changes. If the futures price increases 5 cents per bushel and the basis does not change, the cash price increases 5 cents per bushel. Conversely, if the futures price decreases 5 cents per bushel and the basis does not change, the cash price decreases 5 cents per bushel.

If the futures price changes, either cash price or basis must change. If the basis changes, the cash price or futures price must change. It is possible for the futures price to change





Figrue 3. Key Marketing Equation.

and for the basis to change in the opposite direction and there be no change in the cash price. But it is impossible for just one of these three puzzle pieces to change.

Another key to understanding the market is to understand how to control the futures price and the basis. By controlling these two puzzle pieces, cash price may be controlled.

Forward Contract

A forward contract sets the price (Figure 4). If a forward contract is established at \$4 per bushel, the price paid for the wheat is \$4 irrespective of the futures price and the basis. But the equation, **cash price = futures price + basis**, still holds. A forward contract is based on a futures contract price and a basis. For example, assume the current date is April 1, the Kansas City Board of Trade (KCBT) July wheat contract price is \$4.30 and the forward contract basis is minus 30 cents. The forward contract price would be \$4.

Cash Price = Futures Price + Basis or \$4 = \$4.30 + (-\$0.30)

To protect against price changes, the **buyer** would sell KCBT July futures contracts for \$4.30 (short hedge). When the wheat is delivered against the forward contract, the buyer would take delivery of the wheat and buy the KCBT contract back. For the buyer, any change in the cash price would be offset by changes in the KCBT July futures price and the net would be \$4. The buyer normally absorbs any loss or gain in the basis

The point to remember with forward contracts is for the seller, a futures price and a basis is locked in. Thus, the cash price is fixed at the contracted price. In all cases, the equation holds.

Futures Contract

Producers who own the commodity, either in the field or in the bin, may "lock in" a futures price by selling a commodity futures contract (Figure 5). A futures contract requires delivery (acceptance) of a specified commodity at a specific quality and quantity (5,000 bushels for grain), during a specific time period (delivery month), and at a specific location (delivery



A contract requiring delivery (acceptance) of a specific quantity and quality of a specified commodity during a specific period.

Figure 4. Forward Contract.



A contract requiring delivery (short/sold) or acceptance (long/bot/buy) of a specified quantity and quality of a commodity during a specified delivery period.

Figure 5. Futures Contract.

point). The price of the contract is determined at auction on the floor of a commodity exchange.

The futures price is the price of a commodity futures contract. The contract used by the seller will depend on which contract the market is using to determine price. The appropriate contract is normally the next contract scheduled to expire before the delivery month. For example, wheat to be sold in November would use the KCBT December contract price to determine the cash price. During December, the market would be using the KCBT March contract.

Assume a producer wants to hedge 20,000 bushels of hard red winter wheat for delivery at harvest (June). Four, 5,000 bushel, KCBT July wheat contracts would be sold. If the wheat contracts are sold for \$4.30 per bushel, the expected price would be \$4.30 plus the basis. If the basis turns out to be a minus 30 cents, the resulting price would be \$4 per bushel.

Selling a futures contract works because the **cash price** = **futures price** + **basis** must hold. The futures contracts have been sold for \$4.30 per bushel which "locks in" a futures price of \$4.30. The futures contract price may not be \$4.30 at harvest. But since **cash price** = **futures price** + **basis**, any change in the futures price is offset by an equal change in the cash price. If the futures price increases 20 cents per bushel, the cash price increases 20 cents per bushel, the cash price increases 20 cents per bushel (sell KCBT July at \$4.30 — buy back KCBT July for \$4.50). There is a 20 cent loss with the futures contract and a 20 cent gain with the cash wheat. If there is a 20 cent decline in the futures price, there will be a 20 cent decline in the cash price. Thus the gain in the futures (sell for \$4.30 — buy at \$4.10) is offset by a 20 cent loss in the cash price.

The difference between forward contracting and hedging is the basis. Forward contracts "lock in" the futures price and the basis. Hedging only "locks in" the futures contract price.

Basis

The basis is the difference between the futures contract price and the local cash price. Both time and location will impact the basis (Figure 6). There are five KCBT wheat contracts; March, May, July, September, and December. For example, the market uses the KCBT December wheat contract price to set the price of wheat from September through October. Since wheat delivered in October may have a different value than wheat to be delivered in December, the basis is used to adjust the price for the expected difference in market conditions. Even though Kansas City is a wheat delivery point, the price of wheat in a Kansas City elevator is normally different than the underlying KCBT futures contract price.

An example of basis change for location is when wheat may be worth more in Kansas City than in central Oklahoma. Since the same commodity futures contract is used to determine the price at both locations, grain buyers adjust the futures

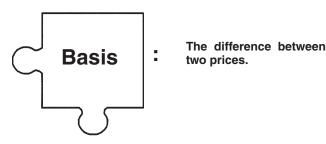


Figure 6. Basis.

contract price with the basis. If wheat is worth 30 cents less in central Oklahoma than in Kansas City, the basis for central Oklahoma is set 30 cents less than the Kansas City basis. If the value of wheat in central Oklahoma is the same as in Kansas City, the basis will be the same for both locations. (For additional information read OSU Current Report - 502).

About the only way to "lock in" a basis is with a forward contract. There are "basis contracts" but they are rarely used in the great plains. When the basis is favorable for producers it is unfavorable for buyers. And when the basis is favorable for buyers it is unfavorable for producers. Basis contracts are used in the Midwest where the majority of the grain is stored on-farm

Option Contracts

The following put and call option contract discussions pertain to the buyers' rights and responsibilities. Sellers' rights and responsibilities will not be discussed. Adetailed discussion of put and call option contracts are presented in OSU Facts. Contact your County Cooperative Extension Agent.

Option contract terms are only important when options are used. Before options are implemented into the marketing plan, the important thing to know is the price impact of buying a put or a call option. Knowing what premium and strike price is, will help to understand the following examples. The **premium** is the cost of the contract. For example, a KCBT \$4.30 July wheat put option contract may cost 20 cents per bushel or \$1,000 per 5,000 bushel contract.

The strike price is the "starting point" for establishing the option contract value. A KCBT July \$4.30 put option contract value will depend on whether the KCBT July wheat contract price is above or below the \$4.30 strike price.

The buyer chooses the strike price. Each strike has a different value which depends on the price level of the underlying futures contract. Don't get "tied up" with terminology. Right now, just concentrate on learning the basic principles. Put option values increase when futures contract prices decrease and call option values increase as futures contract prices increase. These two principles are the most important things to remember about options.

Put Option Contracts

A put option contract impacts price through the futures contract and its price (Figures 1 and 7). It's important to remember put option contracts' value increase as the underlying futures contract price declines. Visualize the futures contract and put option contract as two connected tanks of water. If the water level in the futures contract tank declines, the water level in the put option tank increases. If the water level in the futures contract tank increases, the water level in the put option tank declines until the put tank is empty. The put option water level can not get lower than zero.



A contract which gives the buyer the "right" to sell a specified commodity futures contract at a specified price. The premium (value) increases as a price decreases.

Figure 7. Put Option Contract.

If a commodity is owned (wheat, corn, cattle, hogs, etc.) and the underlying futures price increases without a change in the basis, the cash price increases. This could be good. If a commodity is owned and the underlying futures price decreases without a change in the basis, the cash price decreases. This could be bad. However, if a put option contract is purchased on the underlying contract, the bad is changed to OK.

Assume wheat is growing in the field, the KCBT July wheat contract price is \$4.30, the expected basis is minus 30 cents, and a \$4.30 July put option contract premium (cost) is 20 cents per bushel. Wheat may be hedged or forward contracted for \$4 per bushel (\$4.30 - \$0.30). An alternative to forward contracting or hedging is to buy a \$4.30 KCBT July put option contract. The minimum expected price for buying the put option contract would be \$3.80, the \$4.30 futures contract price plus the expected basis (-\$0.30) and minus the put option premium (\$0.20).

Assume the basis at harvest (June) is 30 cents per bushel. If the KCBT July contract is \$5, the local cash price would be \$4.70 (\$5 - \$0.30). If the KCBT July contract price is \$3.50, the local cash price would be \$3.20 (\$3.50 - \$0.30). The equation, cash price = futures price + basis, holds.

Assume a KCBT July put option contract was purchased for 20 cents per bushel in April. Then if the KCBT July contract price is \$5, the local cash price would be \$4.70. The KCBT \$4.30 July put option contract will have no value, thus the price would be \$4.50 per bushel. This is the \$4.70 cash price minus the 20 cent KCBT July put option premium.

Again, assume a KCBT\$4.30 July put option contract was purchased for 20 cents per bushel in April. If the KCBT July contract price is \$3.50, the local cash price would be \$3.20. The KCBT \$4.30 July put option contract would be worth at least 80 cents per bushel (\$4.30 - \$3.50). And the **price** would be \$3.80 (\$3.20 cash price minus 20 cents premium plus 80 cents final value of the put option).

Call Option Contracts

Call option contracts impact price through the futures contract (Figure 8). As the futures contract price increases, the value of call option contracts increase. As the futures contract price declines, the value of the call option contract declines until the futures contract price is equal to or less than the call option "strike" price, then the value of the call option is zero.

Since call option contract values move in the same direction as the underlying futures contract price, call option contracts by themselves can not be used to protect against lower prices. They are used to protect against higher prices and are used in combination with other marketing tools.

Producers may want to buy call option contracts after the wheat or cattle have been sold. The sale may be through a cash sale (wheat at harvest), after forward contracting (planted



A contract which gives the buyer the "right" to buy a specified commodity futures contract at a specified price. The premium (value) increases as price increases.

Figure 8. Call Option Contract.

wheat or cattle in the feed lot), or after hedging. Cash sales, forward contracts, or hedges all lock in the futures price. Cash sales and forward contracts also lock in the basis. Buying a call option captures any futures contract price increase above the call option "strike" price.

Again, assume wheat is growing in the field, the KCBT July wheat contract price is \$4.30, the expected basis is minus 30 cents, and the \$4.30 July call option contact premium is 20 cents per bushel. Wheat may be hedged or forward contracted for \$4 per bushel (\$4.30 - \$0.30). Forward contracting for \$4 per bushel locks in both the futures price at \$4.30 and the basis at minus 30 cents. After forward contracting, neither a decline nor an increase in the KCBT July futures contract price will impact the **price** received. Few producers mind not receiving lower prices. However, producers do not like missing the opportunity to receive higher prices. Buying call option contracts after the commodity has been sold allows producers to receive any increase in futures prices.

If wheat is forward contracted for \$4 per bushel (\$4.30 KCBT July contract price, and -\$0.30 basis) and a \$4.30 KCBT July call option contract is bought for 20 cents per bushel. The minimum price would be \$3.80, the \$4 forward contract price minus the call option premium (\$0.20).

Assume the basis at harvest (June) is 30 cents per bushel. If the KCBT July contract is \$5, the local cash price would be \$4.70 (\$5 - \$0.30). If the KCBT July contract price is \$3.50, the local cash price would be \$3.20 (\$3.50 - \$0.30). The equation, **cash price = futures price + basis** holds.

Assume a KCBT July call option contract was purchased for 20 cents per bushel in April. Then if the KCBT July contract price is \$5, when the wheat is delivered in June, the local cash price would be \$4.70. However, the wheat would be delivered for the forward contracted \$4. The KCBT \$4.30 July call option contract will have a value of 70 cents (\$5 - \$4.30). Thus the price would be \$4.50 per bushel, the \$4 forward contracted price, plus the 70 cent call option value, minus the 20 cent KCBT July call option premium.

Let's say a KCBT \$4.30 July call option contract was purchased for 20 cents per bushel in April and was forward contracted for \$4. If when the wheat is delivered in June the KCBT July contract price is \$3.50, the local cash price would be \$3.20. The wheat would be delivered for \$4, the KCBT \$4.30 July call option contract would not have a value (\$4.30 > \$3.50 => 0). And the price would be \$3.80, \$4 forward contract price minus 20 cents premium.

Another use of a call option contract is to sell wheat at harvest and buy call option contracts to protect against higher prices. If wheat is to be stored and sold later in the marketing year, carrying costs are incurred. Selling wheat at harvest removes these costs.

Assume wheat is to be stored until December 15 and carrying costs are 40 cents per bushel. If the wheat is sold, KCBT March call option contracts could be bought to protect against higher prices. A KCBT March contract would be purchased rather than a December contract because the December call option expires in late-November.

Selecting which KCBT March wheat call option contract "strike" price to buy may be complicated. Simply follow the example and do not worry about the underlying prices.

Wheat is sold in June for \$4 per bushel. At the time the wheat is sold, the KCBT March wheat futures contract price is \$4.50 per bushel and a KCBT March \$4.50 call option contract may be bought for 35 cents per bushel. The minimum price received for the wheat will be \$3.65 (\$4 - \$0.35).

However, if the wheat was going to be stored until December 15, storage and interest costs would have been 40 cents per bushel. This would be 5 cents more than the 35 cent cost of the KCBT March call option contract. In affect, carrying costs have been used to pay for the call option contract and any increase in the KCBT March futures contract price will be captured with the call option contract.

Completed Puzzle

The completed puzzle shows how each marketing alternative impacts **price** (Figure 1). Since price is the corner stone of the puzzle everything should end with the price impact. The equation, **cash price = futures price + basis** is key to understanding the puzzle. It must hold for all combinations of alternatives and under all conditions.

The goal of marketing is to use marketing alternatives (tools) to impact **price**. The following is a short description of each tool:

Forward Contract: It locks in a price by locking in the futures contract price and the basis. The cash price does not change as the underlying futures contract price changes or as the basis changes.

Futures Contract: Any change in the futures contract price changes the cash price in the same direction.

Basis: Any change in the basis changes the cash price in the same direction.

Put Option Contract: This impacts the cash price through a futures contract price. Its value increases as the underlying futures contract price decreases. They are used to protect against lower prices.

Call Option Contract: This impacts the cash price through a futures contract price. Their value increases as the underlying futures contract price increases.

Each of these marketing alternatives should be considered price risk management tools, not price enhancement tools. These tools should be used when managers want to avoid price risk.

Oklahoma State University, in compliance with Title VI and VII of the Civil Rights Act of 1964, Executive Order 11246 as amended, Title IX of the Education Amendments of 1972, Americans with Disabilities Act of 1990, and other federal laws and regulations, does not discriminate on the basis of race, color, national origin, gender, age, religion, disability, or status as a veteran in any of its policies, practices, or procedures. This includes but is not limited to admissions, employment, financial aid, and educational services.

Issued in furtherance of Cooperative Extension work, acts of May 8 and June 30, 1914, in cooperation with the U.S. Department of Agriculture, Robert E. Whitson, Director of Cooperative Extension Service, Oklahoma State University, Stillwater, Oklahoma. This publication is printed and issued by Oklahoma State University as authorized by the Vice President, Dean, and Director of the Division of Agricultural Sciences and Natural Resources and has been prepared and distributed at a cost of 20 cents per copy. 0507